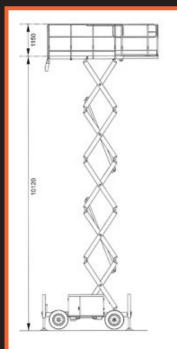
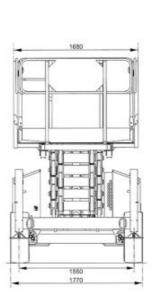
SCISSOR LIFTS SNORKEL SR3370



IORKEL SR3370





STANDARD FEATURES

- Proportional speed control
- 35% gradeability
- Large 1200mm multiposition extension deck
- Easy access to hydraulic & electric components
- Reliable diesel engine
- · Lockable hinged covers
- Lifting lugs / tie down
- Ground controls with temperature gauge, ammeter & hourmeter
- Independently operated hydraulic outriggers with auto level

ADDITIONAL OPTIONS

- 110/240VAC GFCI
- Alternative power options of gasoline or LPG

•	Large tyre	s with	350mm		
ground clearance					

Forklift pockets

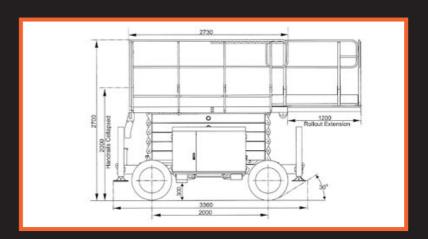
· Independent oscillating

No stabilisers

- power to platform
- Flashing light
- Non-marking tyres

Danger: Models described in this brochure are NON-INSULATED and do not provide electrocution protection from contact with or close proximity to energised conductors which is pointed out on decals and placards attached to the machine. Only qualified and trained operators are to be authorised to use and operate a work platform. Aerial work platforms must be elevated only on firm, level surface.

Products in this brochure comply with relevant ANSI and Australian Standards. This literature is for illustrative purposes only. Consult Operating/Maintenance and Parts Manuals for proper procedures. Specifications may vary and are subject to change without notice.



SPECIFIC	ATIONS
PLATFORM	

PLATFORIVI					
Working Height	39'9"	12.12m			
Height (on stabilisers)	33'2"	10.12m			
Lift Capacity	990lbs	450kg			
Size	8'11" x 5'5"	2.73 x 1.65m			
Roll Out Deck	48"	1200mm			
Guard Rail Height	43.3"	1.10m			
Toe Board Height	6"	150mm			

MACHINE DIMENSIONS

Stowed Height	8'10"	2.7m	
Stowed Height (hand rails folded down)	6'6"	2.0m	
Overall Width	5'9"	1.77m	
Overall Length	11'	3.36m	
Wheelbase	6'6"	2m	
Turing Radius			
Inside	7'8"	2.38m	
Outside	15'6"	4.75m	
Gradeability	35%		
Max. Wind Speed (12.5m/s)	28mph	45km/h	
Platform Lift Speed	50sec		
Power Source	Diesel Engine		
Ground Clearance	15.7"	300mm	
Exit/Entry Angle	19 degrees	35%	
Tyre Size & Type	27" x 10.5" x 15"	Poly filled loader lug	
Weight	7964lbs	3620kg	
Axle	Articulating		

DRIVE SPEED

Below 2.4m	O - 4.3mph	0 - 7.0km/h
Above 2.4m	O - 0.5mph	08km/h



AUSTRALIA

2/26 Redfern Street Wetherill Park, NSW 2164 Phone +61 2 9725 4000 +61 2 9609 3057

NEW ZEALAND

36 Bruce Road Levin, New Zealand Phone +64 6 3689 168 +64 6 3689 164

USA

2009 Roseport Road Elwood, KS 66024 Phone 785 989 3000 785 989 3070